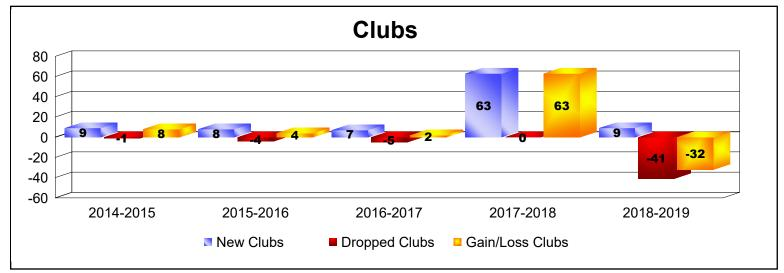
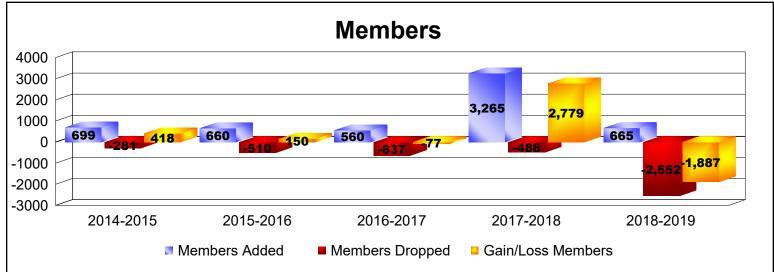
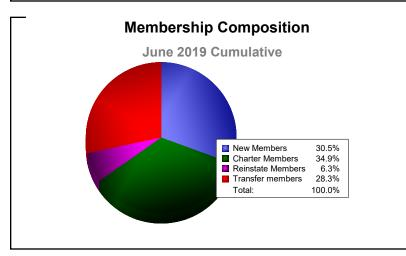
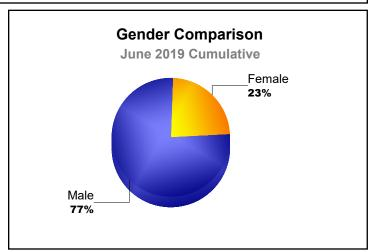
District 322C1 As of June 2019 Cumulative

Year	New Clubs	Dropped Clubs	Gain/ Loss Clubs	New Members	Charter Members	Reinstate Members	Transfer Members	Total Member Added	Total Members Dropped	Gain/ Loss Members
2014-2015	9	-1	8	384	240	66	9	699	-281	418
2015-2016	8	-4	4	403	213	38	6	660	-510	150
2016-2017	7	-5	2	373	153	32	2	560	-637	-77
2017-2018	63	0	63	1788	1384	92	1	3265	-486	2779
2018-2019	9	-41	-32	203	232	42	188	665	-2552	-1887
Average	19	-10	9	630	444	54	41	1170	-893	277









MBR0065 Page 1 of 1 10/23/2019 1:29:18PM